

# National Wool Declaration Test Data - Auction Data



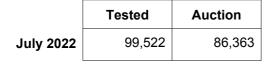
Friday, 5 August, 2022

"Auction" statistics are supplied by AWEX and have been subject to the NWD-Integrity Program validation process (first-hand offered wool, P/D certificates only).

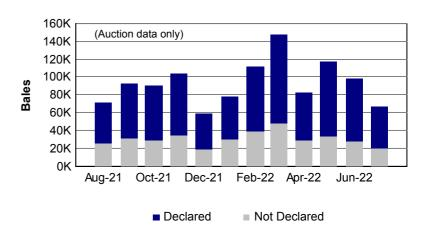
"Tested" statistics are supplied by AWTA, P/D certificate only.

Note that there may be a timing delay between when wool is tested (AWTA) & when wool is offered at auction (AWEX).

#### 1. Current statistics by bales

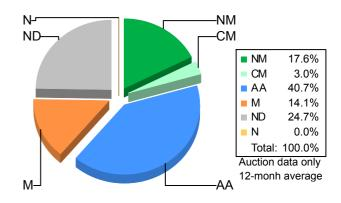


	Tested	Auction
2022/23 Y.T.D.	99,500	86,363



# 2. Mulesing status by bales

		Teste	d	Auctio	n
2022/23	NM	19,068	19.2%	13,062	15.1%
Y.T.D.	СМ	2,617	2.6%	2,273	2.6%
	AA	39,723	39.9%	40,724	47.2%
	М	14,007	14.1%	10,720	12.4%
	ND	24,085	24.2%	19,584	22.7%
Tot	al	99,500	100%	86,363	100%





#### National Wool Declaration: Test Data - Auction Data

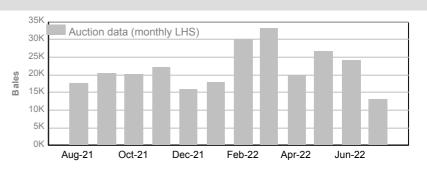


# 3. Mulesing status by month (bales)

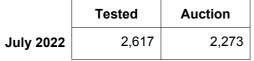
### NM (Non Mulesed)



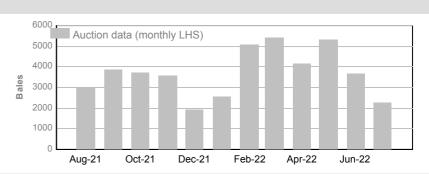
	Tested	Auction
2022/23 Y.T.D.	19,068	13,062



## CM (Ceased Mulesed)



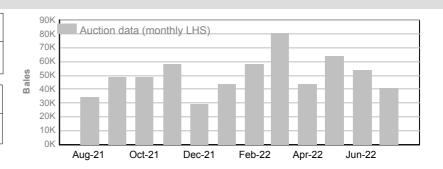
	Tested	Auction
2022/23 Y.T.D.	2,617	2,273



# AA (Analgesic/Anaesthetic)

	Tested	Auction
July 2022	39,723	40,724

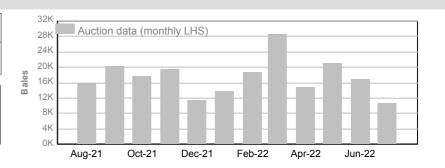
	Tested	Auction
2022/23 Y.T.D.	39,723	40,724



#### M (Mulesed)

	Tested	Auction
July 2022	14,007	10,720

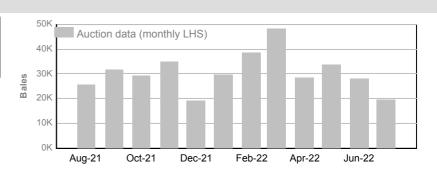
	Tested	Auction
2022/23 Y.T.D.	14,007	10,720



## **ND (Not Declared)**

 July 2022
 24,085
 19,584

	Tested	Auction
2022/23 Y.T.D.	24,085	19,584



Australian Wool Exchange Limited