

National Wool Declaration Test Data - Auction Data



Tuesday, 5 July, 2022

"Auction" statistics are supplied by AWEX and have been subject to the NWD-Integrity Program validation process (first-hand offered wool, P/D certificates only).

Note that there may be a timing delay between when wool is tested (AWTA) & when wool is offered at auction (AWEX).

1. Current statistics by bales

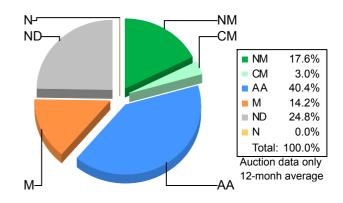
	Tested	Auction
June 2022	112,852	126,901

	Tested	Auction
2021/22 Y.T.D.	1,604,861	1,484,154



2. Mulesing status by bales

		Tested		Auctio	n
2021/22	NM	294,416	18.3%	260,666	17.6%
Y.T.D.	СМ	50,932	3.2%	44,620	3.0%
	AA	614,715	38.3%	599,972	40.4%
	М	243,270	15.2%	210,469	14.2%
	ND	401,528	25.0%	368,427	24.8%
Tot	al	1,604,861	100%	1,484,154	100%



[&]quot;Tested" statistics are supplied by AWTA, P/D certificate only.



National Wool Declaration: Test Data - Auction Data

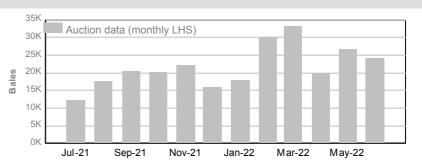


3. Mulesing status by month (bales)

NM (Non Mulesed)







CM (Ceased Mulesed)



	Tested	Auction
2021/22 Y.T.D.	50,932	44,620



AA (Analgesic/Anaesthetic)

	Tested	Auction
June 2022	47,705	54,094

	Tested	Auction
2021/22 Y.T.D.	614,715	599,972



M (Mulesed)

	Tested	Auction
June 2022	15,085	16,784

	Tested	Auction
2021/22 Y.T.D.	243,270	210,469

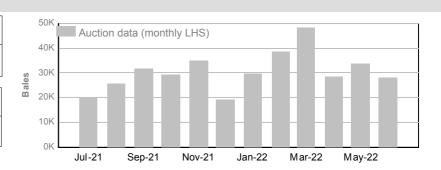


ND (Not Declared)

 Tested
 Auction

 June 2022
 24,598
 28,327

	Tested	Auction
2021/22 Y.T.D.	401,528	368,427



Australian Wool Exchange Limited