

# National Wool Declaration Test Data - Auction Data



Wednesday, 15 June, 2022

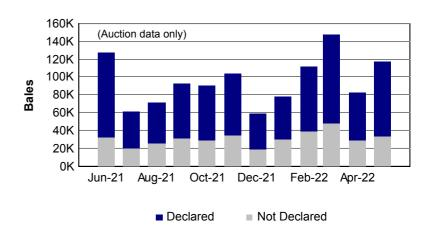
"Auction" statistics are supplied by AWEX and have been subject to the NWD-Integrity Program validation process (first-hand offered wool, P/D certificates only).

Note that there may be a timing delay between when wool is tested (AWTA) & when wool is offered at auction (AWEX).

# 1. Current statistics by bales

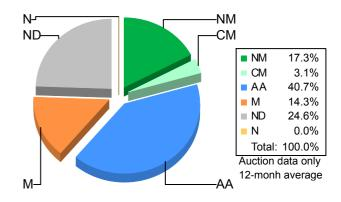
	Tested	Auction
May 2022	139,113	151,188

	Tested	Auction
2021/22 Y.T.D.	1,492,009	1,357,253



## 2. Mulesing status by bales

		Tested		Auction	
2021/22	NM	273,133	18.3%	236,620	17.4%
Y.T.D.	СМ	46,751	3.1%	40,970	3.0%
	AA	567,010	38.0%	545,878	40.2%
	M	228,185	15.3%	193,685	14.3%
	ND	376,930	25.3%	340,100	25.1%
Tot	al	1,492,009	100%	1,357,253	100%



Australian Wool Exchange Limited

<sup>&</sup>quot;Tested" statistics are supplied by AWTA, P/D certificate only.



#### National Wool Declaration: Test Data - Auction Data



## 3. Mulesing status by month (bales)

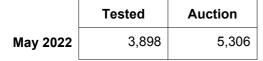
#### NM (Non Mulesed)



	Tested	Auction
2021/22 Y.T.D.	273,133	236,620

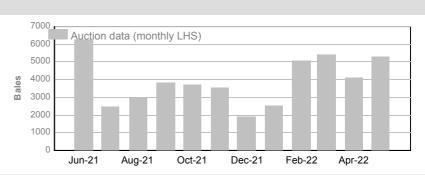


#### CM (Ceased Mulesed)



 Tested
 Auction

 2021/22 Y.T.D.
 46,751
 40,970

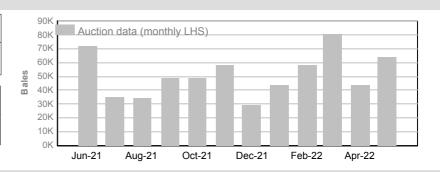


#### AA (Analgesic/Anaesthetic)

	Tested	Auction
May 2022	58,186	64,285

 Tested
 Auction

 2021/22 Y.T.D.
 567,010
 545,878



#### M (Mulesed)

	Tested	Auction
May 2022	18,544	21,174

	Tested	Auction
2021/22 Y.T.D.	228,185	193,685

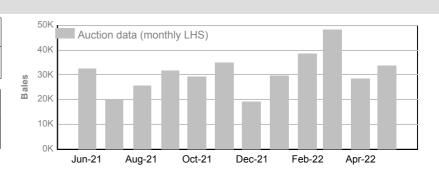


#### **ND (Not Declared)**

 Tested
 Auction

 May 2022
 31,059
 33,860

	Tested	Auction
2021/22 Y.T.D.	376,930	340,100



Australian Wool Exchange Limited