

## National Wool Declaration Test Data - Auction Data



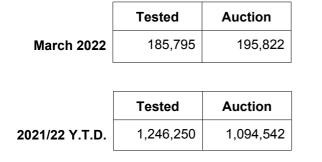
Friday, 8 April, 2022

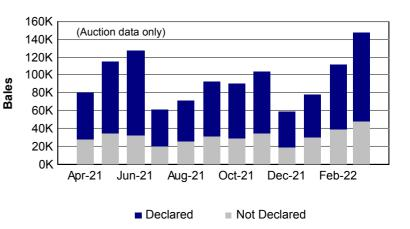
"Auction" statistics are supplied by AWEX and have been subject to the NWD-Integrity Program validation process (first-hand offered wool, P/D certificates only).

"Tested" statistics are supplied by AWTA, P/D certificate only.

Note that there may be a timing delay between when wool is tested (AWTA) & when wool is offered at auction (AWEX).

## 1. Current statistics by bales





### 2. Mulesing status by bales

		Tested	Auction	
2021/22	NM	222,469 17.9%	190,194 <i>17.4%</i>	
Y.T.D.	СМ	38,250 3.1%	31,528 2.9%	- CM AA
	AA	467,681 37.5%	437,455 40.0%	
	м	192,770 15.5%	157,755 <i>14.4%</i>	N Total: 10
	ND	325,080 26.1%	277,610 25.4%	Auction dat 12-monh a
Tot	al	1,246,250 100%	1,094,542 100%	M-JAA

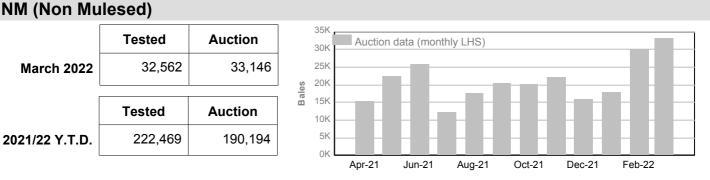
 Australian Wool Exchange Limited

 PO Box 651 North Ryde BC 2113
 www.awex.com.au
 t. (+61 2) 9428 6100

 Unit 12A, 2 Eden Park Drive Macquarie Park NSW 2113
 abn. 35 061 495 565
 f. (+61 2) 9428 6120



### 3. Mulesing status by month (bales)



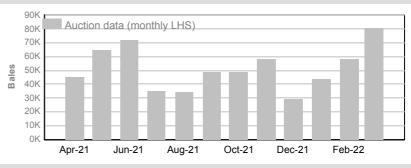
#### CM (Ceased Mulesed)

	Tested	Auction
March 2022	6,144	5,398
Γ		
	Tested	Auction

#### 7000 Auction data (monthly LHS) 6000 5000 4000 Bales 3000 2000 1000 0 Jun-21 Aug-21 Dec-21 Apr-21 Oct-21 Feb-22

#### AA (Analgesic/Anaesthetic)

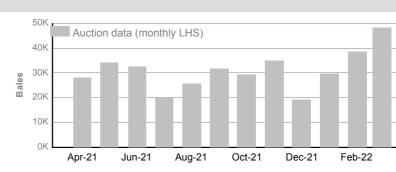
	Tested	Auction
March 2022	67,826	80,486
L. L		
	Tested	Auction



#### M (Mulesed)

	Tested	Auction
March 2022	27,714	28,641
	Tested	Auction
	Tested	Auction

#### Auction data (monthly LHS) 28K 24K 20K Bales 16K 12K 8K 4K 0K Apr-21 Jun-21 Aug-21 Oct-21 Dec-21 Feb-22



# ND (Not Declared)

	Tested	Auction
March 2022	51,549	48,151
1		
	Tested	Auction

#### Australian Wool Exchange Limited

PO Box 651 North Ryde BC 2113 www.awex.com.au |

Unit 12A, 2 Eden Park Drive Macquarie Park NSW 2113 abn. 35 061 495 565 f. (+61

t. (+61 2) 9428 6100 f. (+61 2) 9428 6120

Page 2 of 2

32K