

# National Wool Declaration Test Data - Auction Data



Monday, 14 March, 2022

"Auction" statistics are supplied by AWEX and have been subject to the NWD-Integrity Program validation process (first-hand offered wool, P/D certificates only).

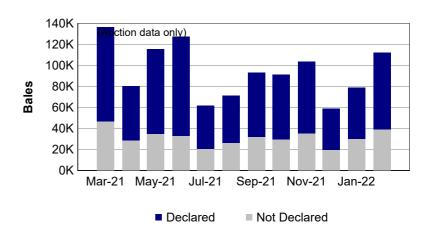
Note that there may be a timing delay between when wool is tested (AWTA) & when wool is offered at auction (AWEX).

#### 1. Current statistics by bales

	Tested	Auction
February 2022	169,433	150,814

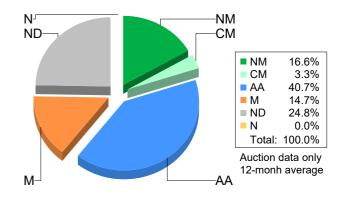
 Tested
 Auction

 2021/22 Y.T.D.
 1,060,455
 898,720



# 2. Mulesing status by bales

		Tested		Auctio	n
2021/22	NM	189,907	17.9%	157,048	17.5%
Y.T.D.	СМ	32,106	3.0%	26,130	2.9%
	AA	399,855	37.7%	356,969	39.7%
	M	165,056	15.6%	129,114	14.4%
	ND	273,531	25.8%	229,459	25.5%
Total		1,060,455	100%	898,720	100%



<sup>&</sup>quot;Tested" statistics are supplied by AWTA, P/D certificate only.



#### National Wool Declaration: Test Data - Auction Data



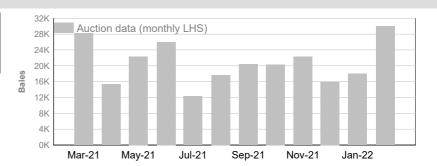
## 3. Mulesing status by month (bales)

#### NM (Non Mulesed)

 Tested
 Auction

 February 2022
 35,348
 30,000

	Tested	Auction
2021/22 Y.T.D.	189,907	157,048



## CM (Ceased Mulesed)

February 2022

Tested	Auction
4,033	5,065

 Tested
 Auction

 2021/22 Y.T.D.
 32,106
 26,130



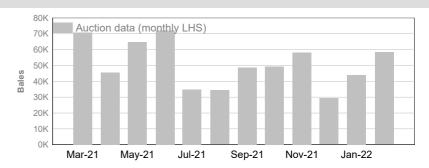
## AA (Analgesic/Anaesthetic)

February 2022

Tested	Auction
60,183	58,297

2021/22 Y.T.D.

Tested	Auction
399,855	356,969



#### M (Mulesed)

February 2022

Tested		Auction	
	24,568	18,683	

2021/22 Y.T.D.

Tested	Auction
165,056	129,114



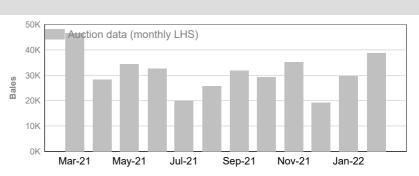
### **ND (Not Declared)**

February 2022

	Tested	Auction
2	45,301	38,758

2021/22 Y.T.D.

Tested	Auction
273,531	229,459



Australian Wool Exchange Limited