

# National Wool Declaration Test Data - Auction Data



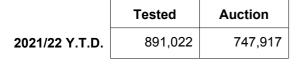
Friday, 4 February, 2022

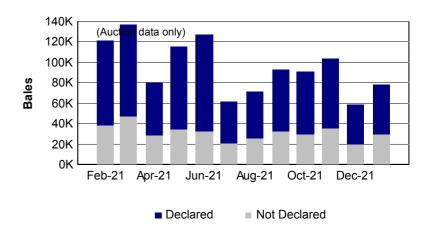
"Auction" statistics are supplied by AWEX and have been subject to the NWD-Integrity Program validation process (first-hand offered wool, P/D certificates only).

Note that there may be a timing delay between when wool is tested (AWTA) & when wool is offered at auction (AWEX).

#### 1. Current statistics by bales

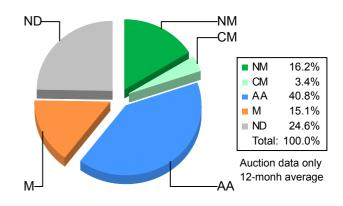
	Tested	Auction
January 2022	109,185	108,276





## 2. Mulesing status by bales

		Teste	d	Auctio	n
2021/22	NM	154,559	17.3%	127,048	17.0%
Y.T.D.	СМ	28,073	3.2%	21,065	2.8%
	AA	339,672	38.1%	298,672	39.9%
	М	140,488	15.8%	110,431	14.8%
	ND	228,230	25.6%	190,701	25.5%
Tot	al	891,022	100%	747,917	100%



<sup>&</sup>quot;Tested" statistics are supplied by AWTA, P/D certificate only.



20

#### National Wool Declaration: Test Data - Auction Data

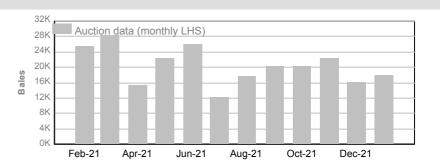


### 3. Mulesing status by month (bales)

#### NM (Non Mulesed)

**Tested** Auction 22,652 18,033 January 2022

	Tested	Auction
21/22 Y.T.D.	154,559	127,048



#### CM (Ceased Mulesed)

**Tested** January 2022 3,337

	Tested	Auction
D.	28,073	21,065

**Auction** 

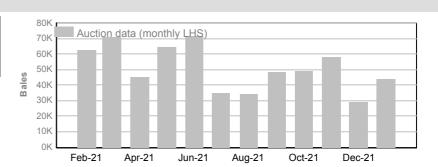
2,543



#### AA (Analgesic/Anaesthetic)

**Tested** Auction 38,031 44,099 January 2022

	Tested	Auction
2021/22 Y.T.D.	339,672	298,672

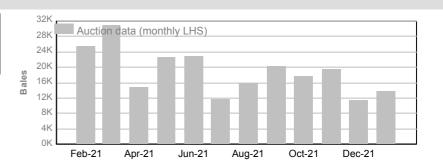


#### M (Mulesed)

2021/22 Y.T.

**Tested Auction** 15,911 13,904 January 2022

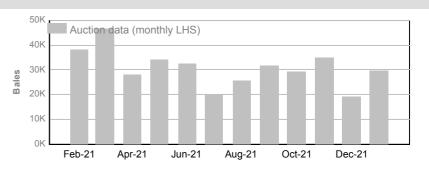
	Tested	Auction	
2021/22 Y.T.D.	140,488	110,431	



#### ND (Not Declared)

**Tested Auction** 29.254 29.697 January 2022

	Tested	Auction
2021/22 Y.T.D.	228,230	190,701



Australian Wool Exchange Limited