

National Wool Declaration Test Data - Auction Data



Thursday, 3 February, 2022

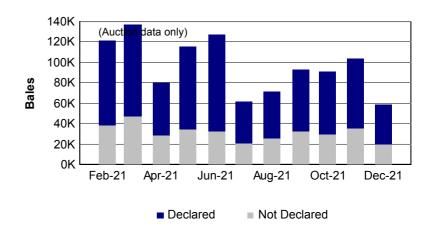
"Auction" statistics are supplied by AWEX and have been subject to the NWD-Integrity Program validation process (first-hand offered wool, P/D certificates only).

Note that there may be a timing delay between when wool is tested (AWTA) & when wool is offered at auction (AWEX).

1. Current statistics by bales

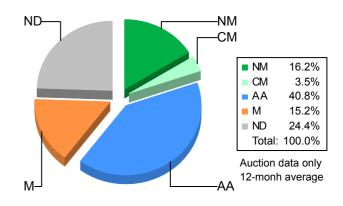
	Tested	Auction
December 2021	113,325	77,841

	Tested	Auction
2021/22 Y.T.D.	781,837	639,641



2. Mulesing status by bales

		Tested		Auctio	n
2021/22	NM	131,907	16.9%	109,015	17.0%
Y.T.D.	СМ	24,736	3.2%	18,522	2.9%
	AA	301,641	38.6%	254,573	39.8%
	М	124,577	15.9%	96,527	15.1%
	ND	198,976	25.4%	161,004	25.2%
Tot	al	781,837	100%	639,641	100%



[&]quot;Tested" statistics are supplied by AWTA, P/D certificate only.



National Wool Declaration: Test Data - Auction Data



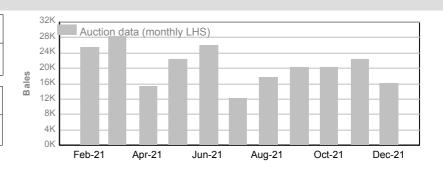
3. Mulesing status by month (bales)

NM (Non Mulesed)

December 2021

Tested	Auction
22,973	16,032

	Tested	Auction
2021/22 Y.T.D.	131,907	109,015

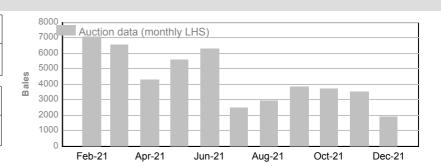


CM (Ceased Mulesed)

December 2021

Tested	Auction
4,790	1,936

	Tested	Auction
2021/22 Y.T.D.	24,736	18,522



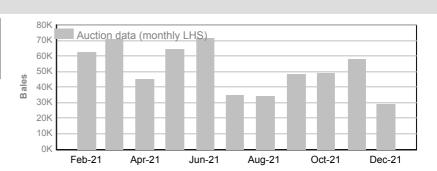
AA (Analgesic/Anaesthetic)

December 2021

Tested	Auction
37,162	29,307

2021/22 Y.T.D.	30

Tested	Auction
301,641	254,573



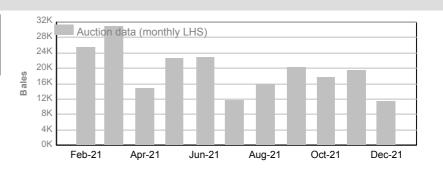
M (Mulesed)

December 2021

Tested	Auction
16,078	11,357

2021/22	Y.T.D.

Tested	Auction
124,577	96,527



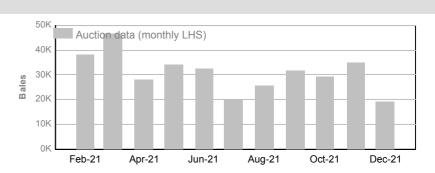
ND (Not Declared)

December 2021

Tested	Auction
32,322	19,209

2021/22 Y.T.D.

Tested	Auction
198,976	161,004



Australian Wool Exchange Limited