

National Wool Declaration Test Data - Auction Data



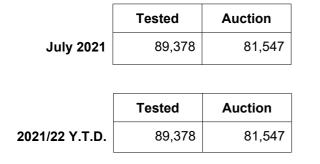
Thursday, 2 September, 2021

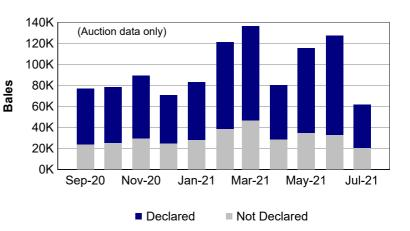
"Auction" statistics are supplied by AWEX and have been subject to the NWD-Integrity Program validation process (first-hand offered wool, P/D certificates only).

"Tested" statistics are supplied by AWTA, P/D certificate only.

Note that there may be a timing delay between when wool is tested (AWTA) & when wool is offered at auction (AWEX).

1. Current statistics by bales





2. Mulesing status by bales

		Tested	Auction	ND NM CM
2021/22	NM	15,842 17.7%	12,368 15.2%	■ NM 15.29
Y.T.D.	СМ	3,683 4.1%	2,482 3.0%	CM 4.19
	AA	34,115 38.2%	34,891 42.8%	M 15.89 ND 24.19
-	М	14,236 15.9%	11,774 14.4%	Total: 100.09
-	ND	21,502 24.1%	20,032 24.6%	Auction data on 12-monh average
Tota	al	89,378 100%	81,547 100%	M₋AA

Australian Wool Exchange Limited

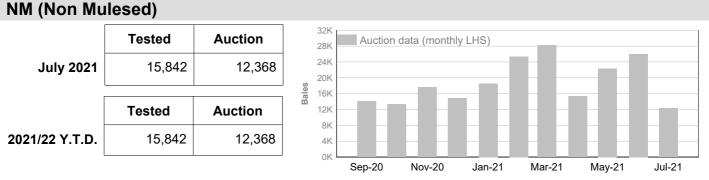
t. (+61 2) 9428 6100

PO Box 651 North Ryde BC 2113 www.awex.com.au

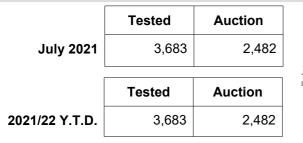
Unit 12A, 2 Eden Park Drive Macquarie Park NSW 2113 abn. 35 061 495 565 ft. (+61 2) 9428 6120



3. Mulesing status by month (bales)



CM (Ceased Mulesed)





AA (Analgesic/Anaesthetic)

	Tested	Auction
July 2021	34,115	34,891
· · · · ·		
	Tested	Auction



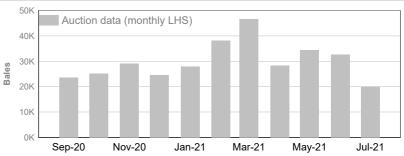
M (Mulesed)

	Tested	Auction	
July 2021	14,236	11,774	
	Tested	Auction	



ND (Not Declared)

	Tested	Auction
July 2021	21,502	20,032
	Tested	Auction
2021/22 Y.T.D.	21,502	20,032



Australian Wool Exchange Limited

PO Box 651 North Ryde BC 2113 www.awex.com.au

Unit 12A, 2 Eden Park Drive Macquarie Park NSW 2113 abn. 35 061 495 565 f. (+6*

t. (+61 2) 9428 6100 f. (+61 2) 9428 6120