

National Wool Declaration Test Data - Auction Data



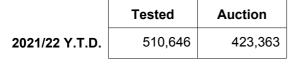
Wednesday, 24 November, 2021

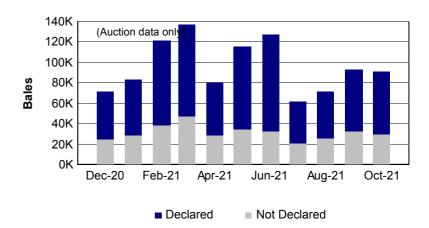
"Auction" statistics are supplied by AWEX and have been subject to the NWD-Integrity Program validation process (first-hand offered wool, P/D certificates only).

Note that there may be a timing delay between when wool is tested (AWTA) & when wool is offered at auction (AWEX).

1. Current statistics by bales

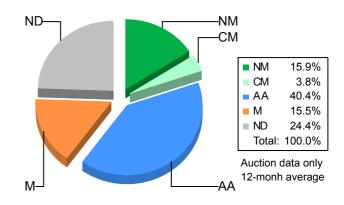
	Tested	Auction
October 2021	147,708	120,186





2. Mulesing status by bales

		Tested		Auctio	n
2021/22	NM	82,045	16.1%	70,732	16.7%
Y.T.D.	СМ	16,140	3.2%	13,031	3.1%
	AA	201,316	39.4%	167,157	39.5%
	М	84,562	16.6%	65,735	15.5%
	ND	126,583	24.8%	106,708	25.2%
Total		510,646	100%	423,363	100%



[&]quot;Tested" statistics are supplied by AWTA, P/D certificate only.



National Wool Declaration: Test Data - Auction Data



3. Mulesing status by month (bales)

NM (Non Mulesed)

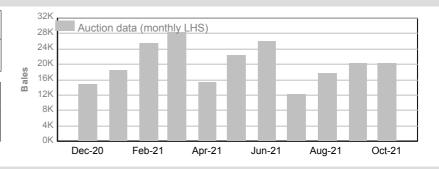
October 2021

Tested	Auction
23,101	20,319

Auction

70,732

Tested 2021/22 Y.T.D. 82,045



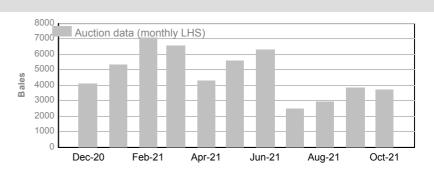
CM (Ceased Mulesed)

October 2021

Tested	Auction
4,313	3,707

2021/22 Y.T.D.

Tested	Auction
16,140	13,031



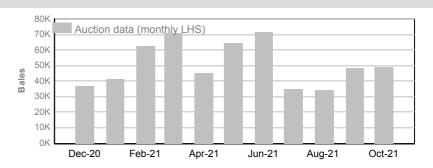
AA (Analgesic/Anaesthetic)

October 2021

Tested	Auction
58,996	49,268

2021/22 Y.T.D.

Tested	Auction	
201,316	167,157	



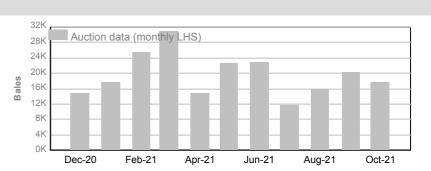
M (Mulesed)

October 2021

Tested	Auction
22,749	17,667

2021/22 Y.T.D.

Tested	Auction
84,562	65,735



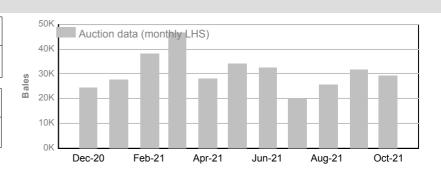
ND (Not Declared)

October 2021

	Tested	Auction
I	38,549	29,225

2021/22 Y.T.D.

Tested	Auction
126,583	106,708



Australian Wool Exchange Limited